

MIRA

120V PENDANTS

SPECIFICATIONS:

DESCRIPTION

Our Mira is a modern and pleasing compact heart shape, with a closed bottom, its retro styling will gracefully blend into today's environments.

LAMPING

Standard: 60W T10 Medium-based 120V, lamp not included. Dimmable with standard incandescent dimmer (not included).

LED Filament: 4W Replaceable LED Filament T-shape lamp, 120V, CL dimmable, 90+ CRI, 3000°K CCT, 350 lumens, 15,000 hours, lamp included.

DIFFUSER

Shade shall be handcrafted glass of various decors.10" Dia. x 7.75" H

SUSPENSION

Cord-hung: 10' SVT-type cord, complete with 5" decorative sleeve at the socketholder. Jacket coordinates with metal finish. Plated stamped steel construction. Black, Bronze or Satin Nickel. See next page for mulit light options.

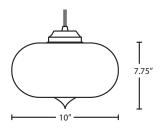
Stem-mount: Includes 4 connectable stem sections (3", 6", 12" and 18" lengths) plus telescoping piece for up to 3" adjustment, 10' max. 5" Dia. canopy (with swivel) and stem sections are plated steel. Black, Bronze or Satin Nickel. *Additional Stem Sections can be ordered under accessories.

MOUNTING

Installs directly to a 4" octagonal ceiling box. Suitable for sloped ceilings.

LABELS

UL or ETL Listed. Suitable for Damp Locations (interior use only). Consult factory concerning lower wattage labeling for energy requirements.





MIRA SHOWN IN FROST (MIRAFR) WITH BLACK CORDSET



Project Information:

For ordering information, see next page

All dimensions provided are nominal. Allowance must be made for dimensional tolerance in handcrafted glasses.

REV 6/23

ORDERING:

CONNECTION	- SHADE OPTION	S - LAMP OPTIONS	- METAL FINISH	- OPTIONS
Cord Fixture	MIRACL Clear	(blank) 60W T10	BK Black	L 15' cord
1JC 1 Lt. Dome	MIRAFR Frost	EDIL 4W LED	BR Bronze	LW Low wattage
1JT 1 Lt. Flat	MIRASM Smoke	Filament	SN Satin Nickel	labeling

Stem Fixture

1TT 1 Lt. Flat

Multi light Cord Fixture

J For Multi light Canopy



see page, 11

Ex. 1JT-MIRACL-SN

Mira Pendant w/ Clear Glass, Satin Nickel Finish, Flat Canopy

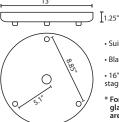
MULTIPORT CANOPY OPTIONS FOR CORD PENDANTS

T33X 3 LIGHT ROUND CANOPY

1.25"

- Suitable for sloped ceilings
- · Black, Bronze or Satin Nickel
- 10" Dia. shades MAX, with staggered heights
- * For larger diameter glasses, Stemhooks are required for spacing

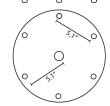
T33XL 3 LIGHT LARGE ROUND CANOPY



- Suitable for sloped ceilings
- · Black, Bronze or Satin Nickel
- · 16" Dia. shades MAX, with staggered heights
- For larger diameter glasses, Stemhooks are required for spacing

T36X 6 LIGHT ROUND CANOPY

1.25"



- Suitable for sloped ceilings
- Black, Bronze or Satin Nickel 10" Dia. shades

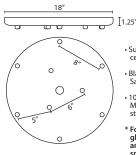
MAX, with

☐ [1.75″

• 4.75"

staggered heights * For larger diameter glasses, Stemhooks are required for

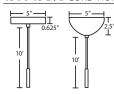
T39X 9 LIGHT ROUND CANOPY



- Suitable for sloped ceilings
- Black, Bronze or Satin Nickel
- 10" Dia. shades MAX, with staggered heights
- * For larger diameter glasses, Stemhooks are required for spacing

PENDANT OPTIONS:

1JC/J CORD-HUNG PENDANT



- Flat (1JT) or Dome (1JC) Canopy styles. Dome style allows adjustment without cutting cord.
- "J" option is pendant less canopy for multiport canopy (options to the right)
- Suitable for sloped ceilings
- Cord: 10' SVT, 5" sleeve at socketholder
- Also available in 15
- · Black, Bronze or Satin Nickel
- · Cord Sleeves are available in 18" lengths

• Swivel at canopy, suitable for sloped ceilings



T33V 3 LIGHT BAR CANOPY

· Black, Bronze or Satin Nickel

· Suitable for sloped ceilings

• 20" Dia. shades MAX, with staggered heights * For larger diameter glasses, Stemhooks are required for spacing



- · Suitable for sloped ceilings
- · Black, Bronze or Satin Nickel
- 20" Dia. shades MAX, with staggered heights
- * For larger diameter glasses, Stemhooks are required for spacing

ACCESSORIES:

1TT STEM PENDANT

39" std 10' max

ADDITIONAL STEM SECTIONS:

Additional connecting stems are available to increase overall length of a Stem Pendant, up to 10' max. Telescoping adjustable section allows up to 3" movement.

T20A-SN, BK or BR Adi. Section T203-SN, BK or BR 3" Section T206-SN, BK or BR 6" Section T212-SN, BK or BR 12" Section T218-SN, BK or BR 18" Section

LONGER CORD LENGTHS:

Longer cord length of 15' available. Add an " \boldsymbol{L} " to the end of the item number, i.e. 1JC-169707-SN-L.

LOW WATTAGE LABELING:

Incandescent fixture supplied with 16 watt relamp label.

Add an "LW" to the end of the item number, i.e. 1JC-169707-SN-LW.

- Includes telescoping section plus 4 connectable stem sections, (1x 3", 1x 6", 1x 12", 1x 18"), 10' max
- · Black, Bronze or Satin Nickel
- · Additional Stem Sections can be ordered under Accessories

CORD SLEEVES:

and may be field cut.

T118-SN Satin Nickel

T118-BK Black

T118-BR Bronze

STEMHOOKS:

multilight spacing

T103BK

T103BR

T103SN

If concealing the cord is desired on a

metal sleeves. Each sleeve is 18" long

Suspension hooks allow cord drops to

be placed wherever desired. Suitable

for sloped ceilings or for greater

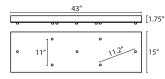
Black

Bronze

Satin Nickel

Cord-hung Pendant, order our 0.25" dia.

T37V 7 LIGHT BAR CANOPY



- · Suitable for sloped ceilings
- Black, Bronze or Satin Nickel
- 20" Dia, shades MAX, with staggered heights
- * For larger diameter glasses, Stemhooks are required for spacing

HOW TO ORDER A MULTILIGHT FIXTURE

Order your canopy with the selected 120V multi light pendants (indicated by "B" or "J" prefix) for the complete fixture:

Example: 1x T33X-SN (3 Light Round Canopy)

1x J-MIRACL-SN (Mira Pendant in Clear)

1x J-MIRACL-SN (Mira Pendant in Clear)

1x J-MIRASM-SN (Mira Pendant in Smoke)