

PAHU 4

12V MINI PENDANTS

location **DRY**

SPECIFICATIONS:

DESCRIPTION

Low voltage mini pendant with handcrafted glass.

LAMPING

Standard: 35W Low pressure halogen GY6.35 12V Bi-Pin lamp, lamp included. Suitable for use in an open fixture. Dimmable with ELV Dimmer. **LED:** 5W Replaceable 12V LED, dimmable, **9**0+ CRI, 3000°K CCT, 550 lumens, 25,000 hours. Lamp included. Dimmable with ELV Dimmer.

DIFFUSER

Shade shall be handcrafted glass of various decors. 4" Dia. x 7" H

CORD

Standard cord is 10' field-adjustable coaxial type with teflon jacket and decorative sleeve at the socketholder. Jacket tint coordinates with metal finish. Cords also available in 15' lengths.

STANDARD PENDANT (1XC, 1XT, X)

Mini pendant comes complete with either dome-style or flat-style canopy. See next page for multi light options with "X" prefix.

QUICK-CONNECT OPTION (XP, RXP)

Quick-Connect Jack is compatible with Besa Rail Adapter.

METAL FINISH

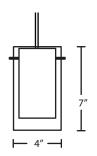
Glass retainer hardware, sleeve and Quick-Connect Jack and/or canopies are finished in either Black, Bronze or Satin Nickel.

MOUNTING

Installs directly to a 4" octagonal ceiling box. Suitable for sloped ceilings.



UL or ETL Listed. Suitable for Dry Locations (interior use only).





PAHU 4 SHOWN IN AMETHYST/OPAL (A44007) & SMOKE/OPAL (S44007) WITH BLACK FINISH



Project Information:		

For ordering information, see next page

All dimensions provided are nominal.
Allowance must be made for dimensional tolerance in handcrafted glasses.

REV 8/22



ORDERING:

1XT Flat Canopy

Multi liaht

Canopy

Multilight Canonies Available

X For Multi light

CONNECTION -	GLASS OPTIONS	- LAMP OPTIONS	- METAL FINISH -	OPTIONS
Quick-Connect	A44007 Trans. Amethyst/Opal	(blank) 35W Hal	BK Black	L 15' cord
XP Jack Only	C44007 Clear/Opal	LED 5W LED	BR Bronze	277 277V
RXP Rail-Ready	G44007 Trans. Armagnac/Opal		SN Satin Nickel	DIMO10 0-10V
	L44007 Trans. Olive/Opal			Dimming
Pendant Fixtures	\$44007 Trans. Smoke/Opal			
1XC Dome Canopy				

Ex. 1XT-C44007-SN

Pahu 4 Mini Pendant w/ Clear/Opal Glass, Satin Nickel Finish

MULTIPORT CANOPY OPTIONS:

T23X 3 LIGHT ROUND CANOPY

T26X 6 LIGHT ROUND CANOPY



- Suitable for sloped ceilings
- Black, Bronze or Satin Nickel
- 10" Dia. shades MAX, with staggered heights
- * For larger diameter glasses, Skyhooks are required for spacing

1.25"

Suitable for sloped

Black, Bronze or

10" Dia. shades

* For larger diameter glasses, Skyhooks

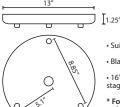
are required for

Satin Nickel

MAX, with staggered heights

ceilings

T23XL 3 LIGHT LARGE ROUND CANOPY



T29X 9 LIGHT ROUND CANOPY

- Suitable for sloped ceilings
- Black, Bronze or Satin Nickel
- 16" Dia. shades MAX, with staggered heights
- * For larger diameter glasses, Skyhooks are required for spacing

Suitable for sloped

Black, Bronze or

10" Dia. shades MAX, with staggered heights

For larger diameter glasses, Skyhooks

are required for spacing

Satin Nickel

ceilings

T1.25'

QUICK-CONNECT OPTIONS:

XP PENDANT ELEMENT ONLY



- Pendant Shade and Cord/Socket Set
- 10' Field-adjustable braided coaxial-type cord with a teflon jacket (clear or bronze tint coordinates with metal finish)
- · Quick-Connect Jack provided
- · Compatible with Besa Canopies and Rail Adapter
- · Black, Bronze or Satin Nickel metal finishes

RXP PENDANT + RAIL ADAPTER



READY FOR RAIL

- Pendant Shade and Cord/Socket Set, plus Rail Adapter
- 10' Field-adjustable braided coaxial-type cord with a teflon jacket (clear or bronze tint coordinates with metal finish)
- Quick-Connect Jack provided
- · Compatible with Besa Monorail System
- Black, Bronze or Satin Nickel metal finishes

T23V 3 LIGHT BAR CANOPY

 \bigcirc



- Suitable for sloped ceilings
- Black, Bronze or Satin Nickel
- 20" Dia. shades MAX, with staggered heights

0

* For larger diameter glasses, Skyhook are required for spacing

FIXED PENDANT OPTIONS:

1XC 1 LIGHT PENDANT, DOME CANOPY



NO CORD CUTTING REQUIRED

- Suitable for use on sloped ceilings
- 1x electronic 60W dimmable 120V transformer
- Installs to standard 4" octagonal junction box
- Black, Bronze or Satin Nickel metal finishes

1XT 1 LIGHT PENDANT, FLAT CANOPY



- Suitable for use on sloped ceilings
- 1x electronic 60W dimmable 120V transformer, fits partially in junction box
- Installs to standard 4" octagonal junction box
- Black, Bronze or Satin Nickel metal finishes

X 1 LIGHT PENDANT FOR MULTIPORT CANOPIES



- Suitable for use on sloped ceilings
- 1x electronic 60W dimmable 120V transformer, fits partially in junction box
- Installs to standard 4" octagonal junction box
- Black, Bronze or Satin Nickel metal finishes

ADDITIONAL OPTIONS:

2771/-

For 277V option, add an "**277**" to the end of the item number, i.e. 1XT-174352-SN-**277**.

0-10V Dimming:


For 0-10V Dimming option, add an "DIM010" to the end of the item number, i.e. 1XT-174352-SN-DIM010.

T24V 4 LIGHT BAR CANOPY



- Suitable for sloped ceilings
- Black, Bronze or Satin Nickel
- Black, Bronze or Satin Nickel20" Dia. shades MAX, with staggered heights
- * For larger diameter glasses, Skyhook are required for spacing

T27V 7 LIGHT BAR CANOPY



- Suitable for sloped ceilings
- Black, Bronze or Satin Nickel
- 20" Dia. shades MAX, with staggered heights
- * For larger diameter glasses, Skyhook are required for spacing

HOW TO ORDER A MULTILIGHT FIXTURE

Order your canopy with the selected 12V multi light pendants (indicated by "X" prefix) for the complete fixture:

Example: 1x T23XL-SN (3 Light Large Round Canopy)

1x X-C44007-SN (Pahu 4 Pendant in Clear/Opal)

1x X-S44007-SN (Pahu 4 Pendant in Smoke/Opal)

1x X-C44007-SN (Pahu 4 Pendant in Clear/Opal)

CORD LENGTH OPTIONS:

15Ft. CORD LENGTH:

For longer 15' cord, add an "L" to the end of the item number, i.e. 1XT-174352-SNL.