

PINOT 9 / 13 / 18

120V PENDANTS

location:

SPECIFICATIONS:

DESCRIPTION

The Pinot features an oblong, free form Europan glass shade, with a soothing injection of random bubble patterning. The transparent glass with the pleasing play of light through the bubble accents make for a striking effect.

LAMPING

Standard: 60W T10 Medium-based 120V, lamp not included. Dimmable with standard incandescent dimmer (not included).

LED Filament: 4W Replaceable LED Filament T-shape lamp, 120V, dimmable, lamp included.

DIFFUSER

Shade shall be handcrafted glass of various decors.

Pinot 9: 4" Dia. x 9" H **Pinot 13:** 5.5" Dia. x 12.75" H **Pinot 18:** 7.5" Dia. x 18.1" H

SUSPENSION

Cord-hung: 10' SVT-type cord, complete with 5" decorative sleeve at the socketholder. Jacket coordinates with metal finish. Plated stamped steel construction. Black, Bronze or Satin Nickel. See next page for mulit light options.

MOUNTING

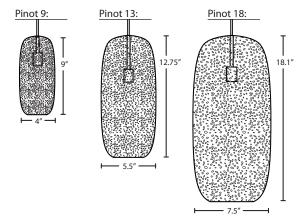
Installs directly to a 4" octagonal ceiling box. Suitable for sloped ceilings.


LABELS

UL or ETL Listed. Suitable for Damp Locations (interior use only). Consult factory concerning lower wattage labeling for energy requirements.



PINOT9SM (SMOKE BUBBLE) & PINOT13CL (CLEAR BUBBLE)





For ordering information, see next page

All dimensions provided are nominal. Allowance must be made for dimensional tolerance in handcrafted glasses.



REV 5/22



ORDERING:

see page. 11

Μı

CONNECTION -	SHADE OPTIONS		
Pendant Fixtures	PINOT9BL	9" Blue Bubble	
JC Dome Canopy	PINOT9CL	9" Clear Bubble	
JT Flat Canopy	PINOT9SM	9" Smoke Bubble	
	PINOT13BL	13" Blue Bubble	
ulti light Cord Fixture	PINOT13CL	13" Clear Bubble	
J For Multi light	PINOT13SM	13" Smoke Bubble	
Canopy	PINOT18BL	18" Blue Bubble	
	PINOT18CL	18" Clear Bubble	
	PINOT18SM	18" Smoke Bubble	

IS - MI	ETAL FINISH	- 01	PTIONS
BK	Black		15' cord
BR	Bronze	LW	Low
SN	Satin Nickel		wattage labeling
	BK BR	BK Black BR Bronze	BK Black L BR Bronze LW

Ex. 1JT-PINOT9BL-EDIL-SN

Pinot 9 LED Pendant, Blue Bubble Shade, Satin Nickel Finish, Flat Canopy

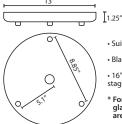
MULTIPORT CANOPY OPTIONS FOR CORD PENDANTS

T33X 3 LIGHT ROUND CANOPY



- Suitable for sloped ceilings
- Black, Bronze or Satin Nickel
- 10" Dia. shades MAX, with staggered heights
- * For larger diameter glasses, Stemhooks are required for spacing

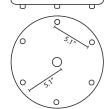
T33XL 3 LIGHT LARGE ROUND CANOPY



- Suitable for sloped ceilings
- Black, Bronze or Satin Nickel
- 16" Dia. shades MAX, with staggered heights
- * For larger diameter glasses, Stemhooks are required for spacing

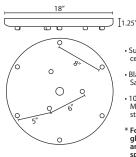
T36X 6 LIGHT ROUND CANOPY

13" [1.25"



- Suitable for sloped ceilings
- Black, Bronze or Satin Nickel
- 10" Dia. shades MAX, with staggered heights
- * For larger diameter glasses, Stemhooks are required for spacing

T39X 9 LIGHT ROUND CANOPY



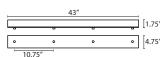
- Suitable for sloped ceilings
- Black, Bronze or Satin Nickel
- 10" Dia. shades MAX, with staggered heights
- * For larger diameter glasses, Stemhooks are required for spacing

T33V 3 LIGHT BAR CANOPY



- Suitable for sloped ceilings
- Black, Bronze or Satin Nickel
- 20" Dia. shades MAX, with staggered heights
- * For larger diameter glasses, Stemhooks are required for spacing

T34V 4 LIGHT BAR CANOPY



- Suitable for sloped ceilings
- Black, Bronze or Satin Nickel
- 20" Dia. shades MAX, with staggered heights
- * For larger diameter glasses, Stemhooks are required for spacing

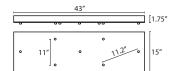
1JT / 1JC / J CORD-HUNG PENDANT

0.625"

PENDANT OPTIONS:

- Flat (1JT) or Dome (1JC) Canopy styles. Dome style allows adjustment without cutting cord.
- "J" option is pendant less canopy for multiport canopy (options to the right)
- Suitable for sloped ceilings
- Cord: 10' SVT, 5" sleeve at socketholder
- Also available in 15'
- Black, Bronze or Satin Nickel
- Cord Sleeves are available in 18" lengths

T37V 7 LIGHT BAR CANOPY



- Suitable for sloped ceilings
- Black, Bronze or Satin Nickel
- 20" Dia. shades MAX, with staggered heights
- * For larger diameter glasses, Stemhooks are required for spacing

ACCESSORIES:

LONGER CORD LENGTHS:

Longer cord length of 15' available. Add an "L" to the end of the item number, i.e. 1JC-169707-SN-L.

LOW WATTAGE LABELING:

Incandescent fixture supplied with 16 watt relamp label.
Add an "LW" to the end of the item number, i.e. 1JC-169707-SN-LW.

CORD SLEEVES:

If concealing the cord is desired on a Cord-hung Pendant, order our 0.25" dia. metal sleeves. Each sleeve is 18" long and may be field cut.

T118-BK Black T118-BR Bronze T118-SN Satin Nickel

STEMHOOKS:

Suspension hooks allow cord drops to be placed wherever desired. Suitable for sloped ceilings or for greater multilight spacing

T103BK Black T103BR Bronze T103SN Satin Nickel

HOW TO ORDER A MULTILIGHT FIXTURE

Order your canopy with the selected 120V multi light pendants (indicated by "B" or "J" prefix) for the complete fixture:

Example: 1x T33X-SN (3 Light Round Canopy)

1x J-PINOT9CL-SN (Pinot 9 Pendant in Clear Bubble)

1x J-PINOT9BL-SN (Pinot 9 Pendant in Blue Bubble)

1x J-PINOT9SM-SN (Pinot 9 Pendant in Smoke Bubble)