

NEWTON 6 / 8

12V MINI PENDANTS

location:

SPECIFICATIONS:

DESCRIPTION

Newton's design is based on a globe-shaped blown glass complemented by a milky-white décor, casting a semi-translucent glow that's reminiscent of a morning fog. Available in full and partial milky white and in two sizes, the Newton allowing for interesting design applications, particularly when employed in multilight configurations.

LAMPING

LED: 3W Replaceable 12V LED, 90+ CRI, 3000°K CCT, 300 lumens, 25,000 hours, lamp included. Dimmable with ELV Dimmer.

DIFFUSER

Diffuser shall be made of glass in milky white and milky white/clear decors.

Newton 6: 5.75" Dia. x 7" H **Newton 8:** 7.75" Dia. x 9.5" H

CORD

Standard cord is 10' field-adjustable coaxial type with teflon jacket and decorative sleeve at the socketholder. Jacket tint coordinates with metal finish. Cords also available in 15' lengths.

STANDARD PENDANT (1XC, 1XT, X)

Mini pendant comes complete with either dome-style or flat-style canopy. See next page for multi light options with "X" prefix.

QUICK-CONNECT OPTION (XP, RXP)

Quick-Connect Jack is compatible with Besa Rail Adapter.

METAL FINISH

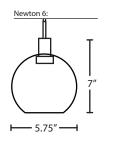
Glass retainer hardware, sleeve and Quick-Connect Jack and/or canopies are finished in either Black, Bronze or Satin Nickel.

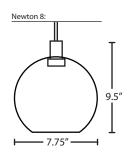
MOUNTING


Installs directly to a 4" octagonal ceiling box. Suitable for sloped ceilings.

LABELS

UL or ETL Listed. Suitable for Dry Locations (interior use only).







For ordering information, see next page

All dimensions provided are nominal.
Allowance must be made for dimensional tolerance in handcrafted glasses.



MILKY WHITE (NEWTON6MW) WITH BLACK FINISH & MILKY WHITE/CLEAR (NEWTON8WC)

REV 8/22



ORDERING:

Quick-Connect

XP Jack Only

RXP Rail-Ready

Pendant Fixtures

1XC Dome Canopy

1XT Flat Canopy

Multi light

Canopy

X For Multi light

CTION - GLASS OPTIONS nnect NEWTONGWC 6"Milky White/Clear
Only NEWTONGMW 6"Milky White
Ready NEWTONSWC 8"Milky White/Clear
NEWTONSWW 8"Milky White

 LAMP OPTIONS
 - METAL FINISH
 - OPTIONS

 (LED) 3W LED
 BK Black
 L 15' cord

 3000K
 BR Bronze
 277 277V

 SN Satin Nickel
 DIM010 0-10V

1010 0-10V Dimming

Satin Nickel Finish

Ex. 1XT-NEWTON8MW-LED-SN Newton 8 LED Pendant, Milky White Shade,

MULTIPORT CANOPY OPTIONS:

T23X 3 LIGHT ROUND CANOPY

T26X 6 LIGHT ROUND CANOPY



- Suitable for sloped ceilings
- Black, Bronze or Satin Nickel10" Dia. shades MAX,
- with staggered heights

 * For larger diameter glasse
- * For larger diameter glasses, Skyhooks are required for spacing

1.25"

Suitable for sloped

Black, Bronze or

10" Dia. shades

* For larger diameter glasses, Skyhooks

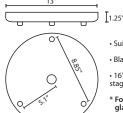
are required for

Satin Nickel

MAX, with staggered heights

ceilings

T23XL 3 LIGHT LARGE ROUND CANOPY



T29X 9 LIGHT ROUND CANOPY

- Suitable for sloped ceilings
- Black, Bronze or Satin Nickel
- 16" Dia. shades MAX, with staggered heights
- * For larger diameter glasses, Skyhooks are required for spacing

Suitable for sloped

Black, Bronze or

10" Dia. shades MAX, with staggered heights

For larger diameter glasses, Skyhooks

are required for spacing

Satin Nickel

ceilings

T1.25'

Multilight Canopies Available, see page right

QUICK-CONNECT OPTIONS:

XP PENDANT ELEMENT ONLY



- Pendant Shade and Cord/Socket Set
- 10' Field-adjustable braided coaxial-type cord with a teflon jacket (clear or bronze tint coordinates with metal finish)
- · Quick-Connect Jack provided
- Compatible with Besa Canopies and Rail Adapter
- · Black, Bronze or Satin Nickel metal finishes

RXP PENDANT + RAIL ADAPTER



READY FOR RAIL

- Pendant Shade and Cord/Socket Set, plus Rail Adapter
- 10' Field-adjustable braided coaxial-type cord with a teflon jacket (clear or bronze tint coordinates with metal finish)
- Quick-Connect Jack provided
- · Compatible with Besa Monorail System
- Black, Bronze or Satin Nickel metal finishes

T23V 3 LIGHT BAR CANOPY

 \bigcirc



- Suitable for sloped ceilings
- Black, Bronze or Satin Nicke
- 20" Dia. shades MAX, with staggered heights
- * For larger diameter glasses, Skyhook are required for spacing

0

FIXED PENDANT OPTIONS:

1XC 1 LIGHT PENDANT, DOME CANOPY



NO CORD CUTTING REQUIRED

- Suitable for use on sloped ceilings
- 1x electronic 60W dimmable 120V transformer
- Installs to standard 4" octagonal junction box
- Black, Bronze or Satin Nickel metal finishes

1XT 1 LIGHT PENDANT, FLAT CANOPY



- Suitable for use on sloped ceilings
- 1x electronic 60W dimmable 120V transformer, fits partially in junction box
- Installs to standard 4" octagonal junction box
- Black, Bronze or Satin Nickel metal finishes

X 1 LIGHT PENDANT FOR MULTIPORT CANOPIES



- Suitable for use on sloped ceilings
- 1x electronic 60W dimmable 120V transformer, fits partially in junction box
- Installs to standard 4" octagonal junction box
- Black, Bronze or Satin Nickel metal finishes

ADDITIONAL OPTIONS:

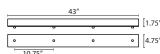
277V

For 277V option, add an "277" to the end of the item number, i.e. 1XT-174352-SN-277.

0-10V Dimming:

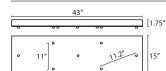
For 0-10V Dimming option, add an "DIM010" to the end of the item number, i.e. 1XT-174352-SN-DIM010.

T24V 4 LIGHT BAR CANOPY



- Suitable for sloped ceilings
- Black, Bronze or Satin Nickel
- 20" Dia. shades MAX, with staggered heights
- * For larger diameter glasses, Skyhook are required for spacing

T27V 7 LIGHT BAR CANOPY



- Suitable for sloped ceilings
- Black, Bronze or Satin Nickel
- 20" Dia. shades MAX, with staggered heights
- * For larger diameter glasses, Skyhook are required for spacing

HOW TO ORDER A MULTILIGHT FIXTURE

Order your canopy with the selected 12V multi light pendants (indicated by "X" prefix) for the complete fixture:

Example: 1x T23XL-SN (3 Light Large Round Canopy)

1x X-NEWTON6MW-SN (Newton Pendant in Milky White)

1x X-NEWTON6MW-SN (Newton Pendant in Milky White)

1x X-NEWTON6MW-SN (Newton Pendant in Milky White)

CORD LENGTH OPTIONS:

15Ft. CORD LENGTH:

For longer 15' cord, add an "L" to the end of the item number, i.e. 1XT-174352-SNL.