

COCO 8 / 10 / 12

120V PENDANTS

SPECIFICATIONS:

DESCRIPTION

The globe-shaped Coco is a European blown glass with a neutral décor and classic shape that blends gracefully into all environments.

LAMPING

Standard: 60W A19 120V incandescent, lamp not included. Dimmable with standard incandescent dimmer (not included).

LED: 9W Replaceable source, 120V, dimmable, 90+ CRI, 3000°K CCT, 800 lumens, 30,000 hours. Lamp included. (Standard CCT is 3000K, 3500K and 4000K are also available)

DIFFUSER

Shade shall be handcrafted glass of various decors. Coco 8: 7.875" Dia. x 7.5" H Coco 10: 9.875" Dia. x 9.5" H Coco 12: 11.75" Dia. x 11.5" H

SUSPENSION

Cord-hung: 10' SVT-type cord, complete with 5" decorative sleeve at the socketholder. Jacket coordinates with metal finish. Plated stamped steel construction. Black, Bronze or Satin Nickel. See next page for mulit light options.

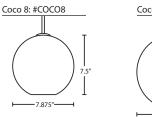
Stem-mount: Includes 4 connectable stem sections (3", 6", 12" and 18" lengths) plus telescoping piece for up to 3" adjustment, 10' max. 5" Dia. canopy (with swivel) and stem sections are plated steel. Black, Bronze or Satin Nickel. *Additional Stem Sections can be ordered under accessories.

MOUNTING

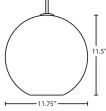
Installs directly to a 4" octagonal ceiling box. Suitable for sloped ceilings.

LABELS

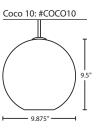
UL or ETL Listed. Suitable for Damp Locations (interior use only). Consult factory concerning lower wattage labeling for energy requirements.







Project Information:



For ordering information, see next page

All dimensions provided are nominal. Allowance must be made for dimensional tolerance in handcrafted glasses.



COCO 8 SHOWN IN OPAL MATTE (COCO807) & COCO 12 IN COCOON (COCO1260)

CARRERA



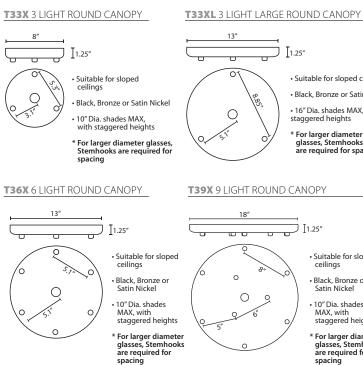


BESALIGHTING

ORDERING:

CONNECTION	- SHAD	E OPTIONS	- LAMP OPTIONS	- METAL FINISH ·	OPTIONS
Cord Fixture 1JC 1 Lt. Dome 1JT 1 Lt. Flat	COCO807 COCO819 COCO860	8″ Opal Matte 8″ Carrera 8″ Cocoon	(blank) 60W A19 Incan LED* 9W LED 120V, dimmable	BK Black BR Bronze SN Satin Nickel	L 15' cord LW Low wattage
Stem Fixture 1TT 1 Lt. Flat	COCO1007 COCO1207 COCO1219 COCO1260	10" Opal Matte 12" Opal Matte 12" Carrera 12" Cocoon	*CCT options available (contact factory)		labeling
J For Multi light Canopy			Coco 8	JC-COCO819 Pendant w/ Car ickel Finish, Do	rera Shade

MULTIPORT CANOPY OPTIONS FOR CORD PENDANTS



18 T1.25' Suitable for sloped ceilings Black, Bronze or Satin Nickel Ο • 10" Dia. shades MAX, with staggered heights

1.25″

 Suitable for sloped ceilings Black, Bronze or Satin Nickel

16" Dia. shades MAX, with

* For larger diameter glasses, Stemhooks are required for spacing

staggered heights

* For larger diameter glasses, Stemhooks are required for spacing

PENDANT OPTIONS:

1JT / 1JC / J CORD-HUNG PENDANT

5″ J	5° T
0.625″	2.5°
Ţ	Ţ

1TT STEM PENDANT



· Swivel at canopy, suitable for sloped ceilings · Includes telescoping section plus 4 connectable stem sections, (1x 3", 1x 6", 1x 12", 1x 18"), 10' max Black, Bronze or Satin Nickel

• Flat (1JT) or Dome (1JC) Canopy styles. Dome style allows adjustment without cutting cord.

• "J" option is pendant less canopy for multiport

canopy (options to the right)

 Suitable for sloped ceilings Cord: 10' SVT, 5" sleeve at socketholder

 Black, Bronze or Satin Nickel · Cord Sleeves are available in 18" lengths

Also available in 15⁴

· Additional Stem Sections can be ordered under Accessories

ACCESSORIES:

ADDITIONAL STEM SECTIONS:

Additional connecting stems are available to increase overall length of a Stem Pendant, up to 10' max. Telescoping adjustable section allows up to 3" movement.

T20A-SN, BK or BR	Adj. Section
T203-SN, BK or BR	3" Section
T206-SN, BK or BR	6" Section
T212-SN, BK or BR	12" Section
T218-SN, BK or BR	18" Section

LONGER CORD LENGTHS: Longer cord length of 15' available. Add an " ${\boldsymbol{\mathsf{L}}}$ " to the end of the item number, i.e. 1JC-169707-SN-L.

LOW WATTAGE LABELING: Incandescent fixture supplied with 16 watt relamp label. Add an "LW" to the end of the item number, i.e. 1JC-169707-SN-LW.

CORD SLEEVES:

If concealing the cord is desired on a Cord-hung Pendant, order our 0.25" dia. metal sleeves. Each sleeve is 18" long and may be field cut.

T118-BK Black

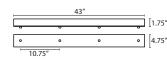
T118-BR Bronze T118-SN Satin Nickel

STEMHOOKS:


Suspension hooks allow cord drops to be placed wherever desired. Suitable for sloped ceilings or for greater multilight spacing T103BK Black T103BR Bronze Satin Nickel T103SN



T34V 4 LIGHT BAR CANOPY



T37V 7 LIGHT BAR CANOPY




Suitable for sloped ceilings

· Suitable for sloped ceilings

Black, Bronze or Satin Nickel

- 20" Dia. shades MAX, with staggered heights * For larger diameter glasses, Stemhooks are required for spacing



- Suitable for sloped ceilings Black, Bronze or Satin Nickel
- 20" Dia, shades MAX, with staggered heights
- * For larger diameter glasses, Stemhooks are required for spacing

HOW TO ORDER A MULTILIGHT FIXTURE

Order your canopy with the selected 120V multi light pendants (indicated by "B" or "J" prefix) for the complete fixture: Example: 1x T33X-SN (3 Light Round Canopy)

1x J-COCO807-SN (Coco 8 Pendant in Opal Matte) 1x J-COCO807-SN (Coco 8 Pendant in Opal Matte)

1x J-COCO807-SN (Coco 8 Pendant in Opal Matte)

Besa Lighting Co., Inc. • 6695 Taylor Rd. • Blacklick, OH 43004 • tel 614-762-8900 • fax 614-762-8901 • www.besalighting.com

Black, Bronze or Satin Nickel

• 20" Dia. shades MAX, with staggered heights

* For larger diameter glasses, Stemhooks are required for spacing